# **HPSC - Weekly HIV & STI Report**







Statutory Notifications of HIV and STIs reported in Ireland via the Computerised Infectious Disease Reporting (CIDR) system for:

## Week 13, 2021

(Notification Period: 28/03/2021 - 03/04/2021)

Data are Provisional

Report produced by the Health Protection Surveillance Centre on 07/04/2021

More detailed annual reports on HIV and STIs in Ireland are available on the HPSC website at https://www.hpsc.ie

Disease	Week Ending	2021	2020	Increase/Decrease		
	03/04/2021	Week 1 - 13	Week 1 - 13	n	%	
Chancroid	0	0	0	0	0.00	
Chlamydia trachomatis infection	76	1506	2364	-858	-36.29	
Gonorrhoea	25	393	672	-279	-41.52	
Granuloma inguinale	0	0	0	0	0.00	
Herpes simplex (genital)	18	274	334	-60	-17.96	
ні	8	79	164	-85	-51.83	
Lymphogranuloma venereum	0	3	8	-5	-62.50	
Syphilis (early infectious)	29	189	182	7	3.85	
Trichomoniasis	0	6	9	-3	-33.33	
Total	156	2,450	3,733	-1,283	-34.37	

#### Table 1: Summary of HIV and Sexually Transmitted Infections reported for week 13, 2021

Health Protection Surveillance Centre 07 April 2021

#### Table 2: HIV & Sexually Transmitted Infections by HSE area\* for week 13, 2021

	E	М	MW	NE	NW	S	SE	w	Weekly total
Chlamydia trachomatis infection	35	0	12	1	0	11	5	12	76
Gonorrhoea	22	0	1	0	0	1	0	1	25
Herpes simplex (genital)	9	0	1	0	0	1	1	6	18
ніх	2	1	1	0	0	0	0	4	8
Syphilis (early infectious)	24	0	1	1	2	0	0	1	29
Total	92	1	16	2	2	13	6	24	156

#### Table 3: HIV & Sexually Transmitted Infections by HSE area\*: annual cumulative figures week 1 - week 13, 2021

	Е	М	MW	NE	NW	S	SE	w	Annual total, 2021
Chlamydia trachomatis infection	735	41	126	62	65	191	134	152	1506
Gonorrhoea	294	4	7	9	9	26	23	21	393
Herpes simplex (genital)	152	8	13	15	5	28	25	28	274
ні	57	2	4	3	0	5	3	5	79
Lymphogranuloma venereum	1	0	0	1	0	1	0	0	3
Syphilis (early infectious)	149	2	10	2	5	15	2	4	189
Trichomoniasis	1	0	3	0	0	0	2	0	6
Cumulative total this year	1389	57	163	92	84	266	189	210	2450

\* See note 4 on page 8

#### Table 4: HIV & Sexually Transmitted Infections by age group for week 13, 2021

	0-14 yrs	15-19 yrs	20-24 yrs	25-29 yrs	30-34 yrs	35-39 yrs	40-44 yrs	45-49 yrs	50-59 yrs	60+ yrs	Unkno wn	Weekly total
Chlamydia trachomatis infection	0	8	35	15	9	4	3	0	2	0	0	76
Gonorrhoea	0	1	3	5	8	2	2	2	2	0	0	25
Herpes simplex (genital)	0	3	4	4	2	0	0	1	2	1	1	18
ніх	0	0	1	0	2	4	0	0	0	1	0	8
Syphilis (early infectious)	0	0	1	6	5	4	8	2	2	1	0	29
Weekly Total	0	12	44	30	26	14	13	5	8	3	1	156

#### Table 5: HIV & Sexually Transmitted Infections by age group: annual cumulative figures week 1 - week 13, 2021

	0-14 yrs	15-19 yrs	20-24 yrs	25-29 yrs	30-34 yrs	35-39 yrs	40-44 yrs	45-49 yrs	50-59 yrs	60+ yrs	Unkno wn	Annual total, 2021
Chlamydia trachomatis infection	9	154	634	335	192	78	51	24	22	6	1	1506
Gonorrhoea	0	24	76	95	81	55	28	16	15	3	0	393
Herpes simplex (genital)	2	29	68	53	42	24	16	14	14	11	1	274
ніх	0	1	6	22	16	16	5	4	4	5	0	79
Lymphogranuloma venereum	0	0	0	0	1	0	1	1	0	0	0	3
Syphilis (early infectious)	0	2	16	45	40	21	27	11	21	6	0	189
Trichomoniasis	0	0	2	3	1	0	0	0	0	0	0	6
Cumulative total this year	11	210	802	553	373	194	128	70	76	31	2	2450

cidr) Health Protection Surveillance Centre

07 April 2021

#### Table 6: HIV & Sexually Transmitted Infections by gender for week 13, 2021

	Male	Female	Unknown	Not Specified	Weekly total
Chlamydia trachomatis infection	31	44	0	1	76
Gonorrhoea	22	3	0	0	25
Herpes simplex (genital)	7	11	0	0	18
HIV	6	2	0	0	8
Lymphogranuloma venereum	0	0	0	0	0
Syphilis (early infectious)	26	3	0	0	29
Trichomoniasis	0	0	0	0	0
Weekly Total	92	63	0	1	156

#### Table 7: HIV & Sexually Transmitted Infections by gender: annual cumulative figures week 1 - week 13, 2021

	Male	Female	Unknown	Not Specified	Annual total, 2021
Chlamydia trachomatis infection	775	727	3	1	1506
Gonorrhoea	331	62	0	0	393
Herpes simplex (genital)	84	187	3	0	274
HIV	67	12	0	0	79
Lymphogranuloma venereum	3	0	0	0	3
Syphilis (early infectious)	172	17	0	0	189
Trichomoniasis	0	6	0	0	6
Cumulative total this year	1432	1011	6	1	2450

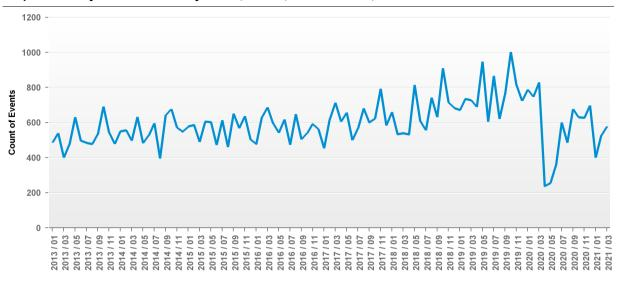
Health Protection Surveillance Centre

#### Table 8: HIV & Sexually Transmitted Infections by case classification for week 13, 2021

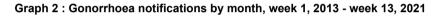
	Confirmed	Probable	Possible	Not Specified	Weekly total
Chlamydia trachomatis infection	76	0	0	0	76
Gonorrhoea	25	0	0	0	25
Herpes simplex (genital)	18	0	0	0	18
ні	8	0	0	0	8
Lymphogranuloma venereum	0	0	0	0	0
Syphilis (early infectious)	29	0	0	0	29
Trichomoniasis	0	0	0	0	0
Weekly Total	156	0	0	0	156

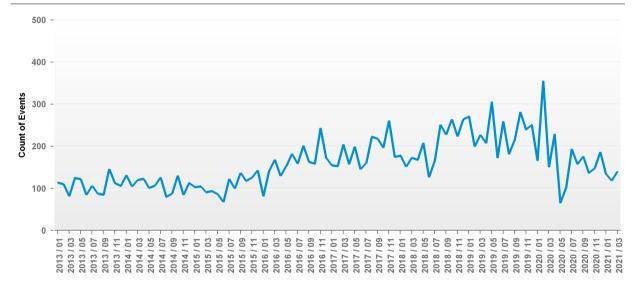
#### Table 9: HIV & Sexually Transmitted Infections by case classification: annual cumulative figures week 1 - week 13, 2021

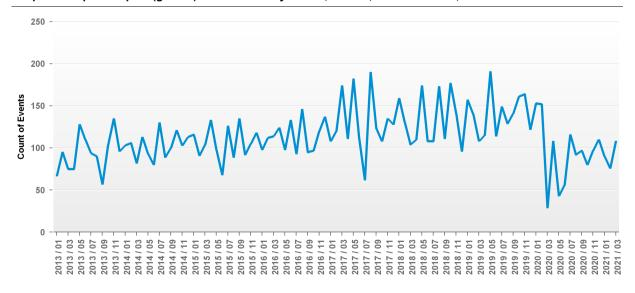
	Confirmed	Probable	Possible	Not Specified	Annual total, 2021
Chlamydia trachomatis infection	1506	0	0	0	1506
Gonorrhoea	393	0	0	0	393
Herpes simplex (genital)	273	1	0	0	274
ні	79	0	0	0	79
Lymphogranuloma venereum	2	1	0	0	3
Syphilis (early infectious)	189	0	0	0	189
Trichomoniasis	6	0	0	0	6
Cumulative total this year	2448	2	0	0	2450



Graph 1: Chlamydia notifications by month, week 1, 2013 - week 13, 2021



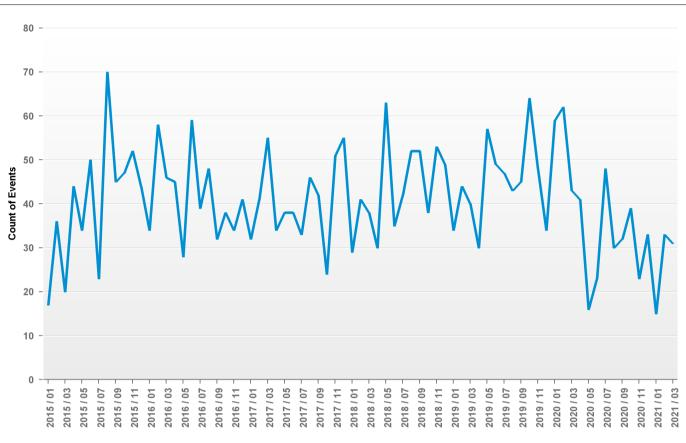




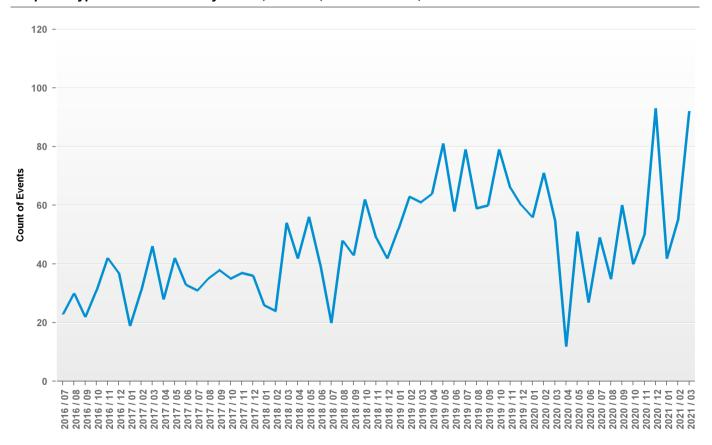
Graph 3: Herpes simplex (genital) notifications by month, week 1, 2013 - week 13, 2021

### cidr) Health Protection Surveillance Centre

#### 07 April 2021







Graph 5: Syphilis notifications by month, week 27, 2016 - week 13, 2021



#### **Guidance notes**

1. This report contains data on notifiable STIs (excluding Ano-Genital Warts (AGW) and Non-Specific Urethritis (NSU)), and HIV reported weekly to Departments of Public Health from clinical or laboratory sources. Data included in this report are based on the date the information is entered into/authorised on CIDR by Public Health.

2. Data for this report are provisional and were extracted from CIDR on 07 April 2021, and were correct at the time that data were extracted. Information from previous years is updated on an ongoing basis in CIDR, therefore data in this report may be updated in future reports.

3. Aggregate data on AGW and NSU are reported to HPSC on a quarterly basis from Departments of Public Health and are reported in the annual STI reports.

4. The counties covered by each HSE area are as follows: HSE East (E): Dublin, Kildare & Wicklow; HSE Midlands (M): Laois, Longford, Offaly & Westmeath; HSE Midwest (MW): Clare, Limerick & N. Tipperary; HSE Northeast (NE): Cavan, Louth, Meath & Monaghan; HSE Northwest (NW): Donegal, Leitrim & Sligo; HSE South (S): Kerry & Cork; HSE Southeast (SE): Carlow, Kilkenny, S. Tipperary, Waterford & Wexford; HSE West (W): Galway, Mayo & Roscommon.

5. The Irish case definition for syphilis changed on 1st January, 2014 and from this date, syphilis notifications include early (infectious) syphilis only. Direct comparison of 2014 syphilis notification data with notification data for previous years (which includes non-infectious cases) is not valid. In July, 2016, the laboratory criteria were updated and since January, 2019, symptomatic cases which do not meet the laboratory criteria are notifiable as probable cases.

6. Case definitions for HIV and STIs are available on the HPSC website at https://www.hpsc.ie/notifiablediseases/casedefinitions/